

MV.MVP.MVD

series















L.K. Machinery Corp. (TAIWAN)

No.30, Keyuan Rd., Xitun Dist., Taichung City 40763, Taiwan (R.O.C.)

TEL: (+886) 4 2461 9797 FAX: (+886) 4 2461 1555

E-mail: lktw_sales@lkmachinery.com.tw

MV201810(E)

C€ ISO 9001 ISO 14001



For General Precision Molds

4 or 5-axes Rotary Table Motion for Complex Parts

For Variety Or Small Amounts Of Parts

MVSeries

STRONG CUTTING

Widely Use In Exact Parts And Toolings **Extraordinary Flexibility In Application Highest Efficiency In Production Super Spindle Power With 15Kw Standard**



High efficiency, rare kinds but massive production is the elementary necessity that every manufacturer wins competition in worldwide markets. The proven quality of MV Series machines are in providing of customers' productivity.

Standard Spindle Motor with 11/15Kw is also worked with servo motors in 3-axes with 2/2/3Kw. and continuingly offers asked power and thrust, while doing heavy cutting. Enlarged the castings of column and head on MV series, in order to allow Y-axis travel up to 600mm; make the applications widely use to ultimate ranges.





- Machining all kinds of mechanical/ assembly parts
- for general precision molds
- 4 or 5-axes rotary table motion for complex parts
- for variety or small amounts of parts

-	Face Milling		
	Tool	D63-45° F.M. Cutter	D63-45° F.M. Cutter
100	Spindle	1500	4000
100	Feedrate	1500	6000
0 0 1	Cutting Depth	5mm	4mm
500	Cutting Width	50mm	60mm
上海 他们	Material	S45C	ALC
	Chip removal rate	375C.C.	1440CC.





	Drilling		
	Tool	D50 Tapper-Shank Drill	D50Tapper-Shank Drill
1	Spindle	260	300
Ę	Feedrate	26	60
į	Cutting Depth	35mm	35mm
	Material	S45C	AL5083

	Tapping		
1	Tool	M24 x P3 Tap	M30 x P3.5Tap
	Spindle	150	200
	Feedrate	450	700
	Cutting Depth	30mm	35mm
	Material	S45C	AL5083

Extensively Use In All Kinds Of Applications

No matter of machinery/assembly parts, or general machining for molds, MV Series machines can let you have the ultimate efficiency in production, which is definitely an utmost & economic investment.







MVP Series

ACCURATE & CONSTANT

High Speed and Steady Auto Tool Change System
Direct Drive High Speed Spindle at 10000 rpm



Direct Drive Spindle with 10,000rpm is the standard for MVP Series. Motor and spindle are connected by high precise coupling, and perform excellent transmission, display outstanding cutting.





Comparison In Turning Characteristic

MODEL	MVP-650 MVP-850 MVP-1050		
CNC Control	Mitsubishi M80		
Spindle Motor	11 / 15 kw		
X/Y/Z Rapid Feedrate	48 / 48 / 36		
Tapping Efficiency M6xP1(sec/hole)	ADC 1.89		

Comparison of Cutting Efficiency			Regular CNC Machine ProMill		
Rapid	m/min		36 48	Rapid Travel is improved up to 33%	
T-T	sec	2	2.5	Time-saving up to 40%	
C-C	sec		3.5	Time-saving up to 30%	
Spindle		Normal Motor	Low Inertia Motor (Option)	Acceleration/deceleration is better up to 15%	



Oil lubrication(OPT) makes the possibility of coolant be worse and spoiled much LESS than other normal choices on the markets. The film of oil has better consistency, which can be pretty mitigating the problem of wearing parts/ assembling out. With higher benefit of economics, the general expense per year, including man power, can be decreased one time at least.





48 Rapid Travel *M/Min.*

To fit with the requirement of cutting forging mental, the high rapid travel is important; except to have hi-functional & hi-speed spindle, L.K. Machinery chooses powerful motors on axes, which can be supplied successively thrust. At the meantime, MVP series is not only used powerful motors on axes, but also are equipped with pre-loaded ballscrews and high-class linear guideway, machines just can be demonstrated qualified cutting presentation.



Fine And Smooth Of Job's Surface

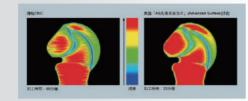
Delicate Finish Of 3D-Curve And Corner

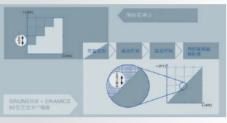
MVD Series

PRECISION & EFFICIENCY


Specialized Design For Manufacturing Molds **Hi-speed And Hi-accuracy** Performance







MVD Series is designed for mold-manufacturing, which is carried with characteristics of mighty capability and incomparable accuracy; be adopted with Direct Drive Spindle at 12,000rpm (BT-40). By the sketch of BT-40 as option chuck, it can be delivered remarkable performance, which is aimed at various kinds of strong hardness of mold and fixture.



Laser Calibration

Roller screws of 3 axes have to be inspected by Laser Calibration. The backlash in every checked pitch is automatically compensated into CNC, and enhancing the maximum positioning as well as repeatability accuracy of the machine.




Ball Bar Test

In connection with the entire accuracy of the machine, L.K. Machinery always performs Ball Bar Test to all machines centers, in order to be certain the roundness, straightness, concentricity, parallelism and perpendicularity reaching to the best condition.



High Power Motor

For the sake of reaching to the maximum production, L.K. Machining Center is assembled with low inertia motor, and it can offer hi-torque at low speed. At the same time, its acceleration/ deceleration output shortens the tapping time to the minimum.



6

MITSUBISHI M80 control

Synchronic tapping function at highspeed(OMR-DD)In spindle and servo control is paired with a function of tolerance compensation at high-speed, so superior precision and hi-speed of tapping is able to be achieved.



SIEMENS 828D control

MVD Series is adopted with Siemens 828D control, which is operated friendly and edited cutting programs easily.



High-speed Turning Mode

The process is made by a sequence of slight movement amounts and also several segments can be read; in this condition, it can be executed the turning by 33,000 segments/min. at a high speed. (Corresponding model:M80 Type A)

High-accuracy Control Mode

- At the section of corner made by two straight lines, while executing the movement of finishing round face, it can be done auxiliary control instantly in accordance with the locus of instruction.
- At the same time decrease the tolerance when the movement of finishing round face is possible toward inner side. The practical control in locus is more approached to a value by instruction.

Interpolation Control of 10 Nano

Even to a commend of turning sequence by unit of one nano, the interpolation by a unit of 10 nano can be processed also; hence the more accurate turning is able to be carried out.

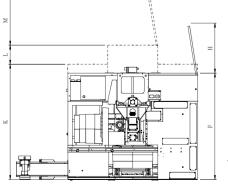
Powerful Functions In Operation

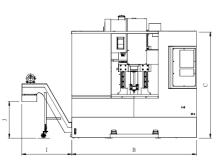
- Siemens
- Function of "SINUMERIK MDynamics", it can be read the programs in advance, and also enhanced the finish of parts' surface.
- Potent operation of machinery dynamics can be presented ultra-excellence in cutting.
- 80 bits of NANO^{FP} Accuracy Operation, it is a real controlled-circuit for hi-accuracy completely.

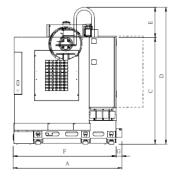
Friendly Operation

- Function of ShopMail- In accordance with a single job, or small batches of producing needs, it shortens the time of editing programs.
- Function of programGUIDE- On the basis of the demand of massive production, use the most flexible capability to enrich the production capacity.

Dimension Drawing







	Α	В	С	D	Е	F	G	Н	I	J	K	L	М
MV/MVP/MVD-650	2270	2200	2200	2850	630	-	120	-	1040	760	2311	382	1000
MV/MVP/MVD-850	2270	2600	2220	2850	630	2150	120	1000	1040	760	-	-	-
MV/MVP/MVD-1050	2270	3000	2220	2850	630	2150	120	1000	1040	800	-	-	-

MV Specification

Model	Unit	MV-650	MV-850	MV-1050
CNC Control System	-	Mitsubishi M80	Mitsubishi M80	Mitsubishi M80
3 axis Travel				
X axis Travel	mm	650	850	1050
Y axis Travel	mm	600	600	600
Z axis Travel	mm	560	560	560
Distance from Spindle Center to Table	mm	150~710	150~710	150~710
Spindle				
Spindle Speed	rpm	Belt 8,000	Belt 8,000	Belt 8,000
Spindle Nose	ВТ	#40	#40	#40
Spindle Motor(Cont./30min)	kw	11/15	11/15	11/15
Table				
Table Size	mm	850 x 600	1050 x 600	1250 x 600
T Slot(Width x No. x Pitch)	mm	18 x 5 x100	18 x 5 x100	18 x 5 x100
Max. Table Capacity	kg	500	600	800
Rapid Travel				
Rapid Travel(X/Y/Z)	m/min	36/36/36	36/36/36	36/36/36
Cutting Speed Rate	m/min	1-20	1-20	1-20
X/Y/Z Feed Motor	kw	2/2/3	2/2/3	2/2/3
Tool Magazine				
Tool Change Type	-	Arm	Arm	Arm
Tool Capacity	set	24	24	24
Max. Tool Weight	kg	7	7	7
Max. Tool Length Distance	mm	250	250	250
Max. Tool Diameter	mm	75/150	75/150	75/150
Tool Change Time(T-T)	sec	2.3	2.3	2.3
Tool Change Time(C-C)	sec	3.5	3.5	3.5
Others				
Compress Air Supply	kg/cm²	5~7	5~7	5~7
Machine Size(LxWxH)	mm	3998 x 4111 x 2702	4398 x 3570 x 2702	4798 x 3570 x 2702
Net Weight	kg	5420	5670	5820

^{*} All specification design and characteristics shown in this catalogue are subject to change without prior notice.

^{*} L.K. Machinery Corp. will not be legally responsible for any unauthorized modification on the machine or other equipment.

Standard Equipment	- Mitsubishi M80 / 15" LCD Screen - Belt 8,000 - BT-40 - Arm Type 24 tools	 Rollers Linear Ways for 3 axes Spindle Tool Change Air Blow Side Flush System Chip Auger 	- CE Normative
Optional Equipment	- Fanuc 0i-MF - Siemens 828D - Belt 10,000rpm - DDS 10,000/12,000/15,000rpm - Arm Type 30/32 tools	 CTS 20/40/70 bar Spindle Oil Cooler (including oil cooling machine) Oil Mist Cooling System 4th axis CNC Rotary Table 	 Automatic Tool Length Measurement System Link Type Chip Conveyor Disk Type Oil Skimmer Transformer

MVP Specification

Model	Unit	MVP-650	MVP-850	MVP-1050
CNC Control System	-	Mitsubishi M80	Mitsubishi M80	Mitsubishi M80
3 axis Travel				
X axis Travel	mm	650	850	1050
Y axis Travel	mm	600	600	600
Z axis Travel	mm	560	560	560
Distance from Spindle Center to Table	mm	150~710	150~710	150~710
Spindle				
Spindle Speed	rpm	DDS 10,000	DDS 10,000	DDS 10,000
Spindle Nose	ВТ	#40	#40	#40
Spindle Motor(Cont./30min)	kw	11/15	11/15	11/15
Table				
Table Size	mm	850 x 600	1050 x 600	1250 x 600
T Slot(Width x No. x Pitch)	mm	18 x 5 x100	18 x 5 x100	18 x 5 x100
Max. Table Capacity	kg	500	600	800
Rapid Travel				
Rapid Travel(X/Y/Z)	m/min	48/48/36	48/48/36	48/48/36
Cutting Speed Rate	m/min	1-20	1-20	1-20
X/Y/Z Feed Motor	kw	2/2/3	2/2/3	2/2/3
Tool Magazine				
Tool Change Type	-	Arm	Arm	Arm
Tool Capacity	set	24	24	24
Max. Tool Weight	kg	7	7	7
Max. Tool Length Distance	mm	250	250	250
Max. Tool Diameter	mm	75/150	75/150	75/150
Tool Change Time(T-T)	sec	2.3	2.3	2.3
Tool Change Time(C-C)	sec	3.5	3.5	3.5
Others				
Compress Air Supply	kg/cm²	5~7	5~7	5~7
Machine Size(LxWxH)	mm	3998 x 4111 x 2702	4398 x 3570 x 2702	4798 x 3570 x 2702
Net Weight	kg	5420	5670	5820

^{*} All specification design and characteristics shown in this catalogue are subject to change without prior notice.

^{*} L.K. Machinery Corp. will not be legally responsible for any unauthorized modification on the machine or other equipment.

Standard Equipment	 Mitsubishi M80 / 15" LCD Screen DDS 10,000rpm BT-40 Arm Type 24 tools 	 Ball Bearing Linear Guide Ways Spindle Tool Change Air Blow Side Flush System Screw Type Chip Conveyor 	- CE Normative
Optional Equipment	 Fanuc 0i-MF Siemens 828D Belt 10,000rpm DDS 10,000/12,000/15,000rpm Arm Type 30/32 tools 	 Linear Scale on X/Y/Z axes CTS 20/40/70 bar Oil Mist Cooling System 4th axis CNC Rotary Table Automatic Tool Length Measurement System 	Grease LubricationDisk Type Oil SkimmerTransformer

MVD Specification

Model	Unit	MVD-650	MVD-850	MVD-1050
CNC Control System	-	Siemens 828D	Siemens 828D	Siemens 828D
3 axis Travel				
X axis Travel	mm	650	850	1050
Y axis Travel	mm	600	600	600
Z axis Travel	mm	560	560	560
Distance from Spindle Center to Table	mm	150~710	150~710	150~710
Spindle				
Spindle Speed	rpm	DDS 12,000	DDS 12,000	DDS 12,000
Spindle Nose	ВТ	#40	#40	#40
Spindle Motor(Cont./30min)	kw	9/13	9/13	9/13
Table				
Table Size	mm	850 x 600	1050 x 600	1250 x 600
T Slot(Width x No. x Pitch)	mm	18 x 5 x100	18 x 5 x100	18 x 5 x100
Max. Table Capacity	kg	500	600	800
Rapid Travel				
Rapid Travel(X/Y/Z)	m/min	30/30/30	30/30/30	30/30/30
Cutting Speed Rate	m/min	1-20	1-20	1-20
X/Y/Z Feed Motor	kw	2/2/3	2/2/3	2/2/3
Tool Magazine				
Tool Change Type	-	Arm	Arm	Arm
Tool Capacity	set	24	24	24
Max. Tool Weight	kg	7	7	7
Max. Tool Length Distance	mm	250	250	250
Max. Tool Diameter	mm	75/150	75/150	75/150
Tool Change Time(T-T)	sec	2.3	2.3	2.3
Tool Change Time(C-C)	sec	3.5	3.5	3.5
Others				
Compress Air Supply	kg/cm²	5~7	5~7	5~7
Machine Size(LxWxH)	mm	3998 x 4111 x 2702	4398 x 3570 x 2702	4798 x 3570 x 2702
Net Weight	kg	5420	5670	5820

^{*} All specification design and characteristics shown in this catalogue are subject to change without prior notice.

* L.K. Machinery Corp. will not be legally responsible for any unauthorized modification on the machine or other equipment.

Standard Equipment	- Siemens 828D - DDS 12,000 - BT-40 - Arm Type 24 tools	 Linear Scale on X/Y/Z axes Rollers Linear Ways for 3 axes Spindle Oil Cooler(including oil cooling machine) Spindle Tool Change Air Blow 	- Side Flush System - Link Type Chip Conveyor - CE Normative
Optional Equipment	- Mitsubishi M80 - Fanuc 0i-MF - Belt 10,000rpm - DDS 10,000/12,000/15,000rpm - Arm Type 30/32 tools	- CTS 20/40/70bar - BBT40 / HSK-A63 Tool Holder - Oil Mist Cooling System - Automatic Tool Length Measurement System - Disk Type Oil Skimmer	- Transformer